

The following pages are an excerpt from the North American Product Technical Guide, Volume 1: Direct Fastening Technical Guide, Edition 24.

Please refer to the publication in its entirety for complete details on this product including data development, base materials, general suitability, installation, corrosion, and product specifications.

Direct Fastening Technical Guide, Edition 24

To consult directly with a team member regarding our direct fastening products, contact Hilti's team of technical support specialists between the hours of 7:00am - 5:00pm CST.

US: 877-749-6337 or HNATechnicalServices@hilti.com

CA: 1-800-363-4458 ext. 6 or CATechnicalServices@hilti.com



3.2.7 X-R FASTENERS FOR FASTENING TO STEEL 3.2.7.1 PRODUCT DESCRIPTION

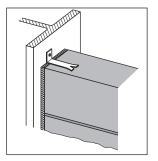
The Hilti X-R powder-actuated fasteners are manufactured from a proprietary CrMnMo alloy which has corrosion resistance for outdoor environments in mildly corrosive conditions where HDG coated parts are commonly specified or used. The proprietary alloy provides a high hardness level, increasing the application limit when compared with traditional alloys. See Material Specification and Application Limit sections with more information.

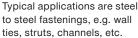
Product features:

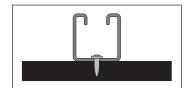
- · CrMnMo Alloy with improved material hardness
- Base steel thickness from 3/16-inch to full steel*

3.2.7.2 MATERIAL SPECIFICATIONS

- With proper tool and cartridge selection, can be used in base steel material with strength up to 92 ksi
- A superior performance in struts/channels application with improved application limit especially with the use of DX 450 and its narrow access base plate







Part	Material designation	Tensile strength, Fu ksi (N/mm²)	
Shank	CrMnMo Alloy P558	≥ 290 (2000)	
Guidance washer	Polyethylene	N/A	

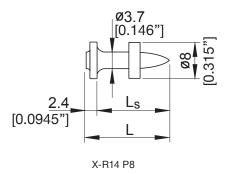
3.2.7.1	Product description
3.2.7.2	Material specifications
3.2.7.3	Technical data
3.2.7.4	Ordering information



Listings/Approvals

ICC-ES (International Code Council) ESR-1663 with LABC/LARC Supplement





 $^{^\}star$ Performance above 1/2" is dependent on steel hardness, see Application limit in steel with more information

3.2.7.3 TECHNICAL DATA

Allowable loads in minimum ASTM A36 (Fy ≥ 36 ksi; Fu ≥ 58 ksi) steel^{1,2}

Load type	Steel thickness in.		
	3/16	1/4	
Tension lb (kN)	460 (2.05)	615 (2.74)	
Shear Ib (kN)	460 (2.05)	500 (2.22)	

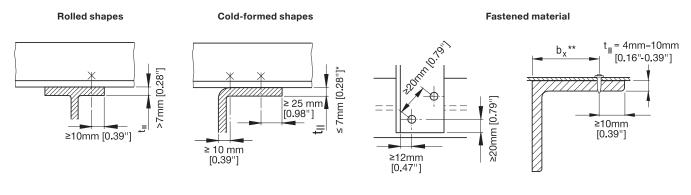
Allowable loads in minimum ASTM Grade 50 (Fy ≥ 50 ksi; Fu ≥ 65 ksi) steel^{1,2}

Load type	Steel thickness in.				
	1/8	3/16	1/4	3/8³	1/2³
Tension lb (kN)	300 (1.33)	615 (2.74)	760 (3.38)	220 (0.98)	225 (1.00)
Shear Ib (kN)	190 (0.85)	495 (2.20)	500 (2.22)	325 (1.45)	335 (1.49)

¹ The tabulated allowable load values are for the X-R fasteners only, using a safety factor of 5.0 to the average ultimate values obtained based on testing in accordance with ICC-ES AC70 and ASTM E1190. Some conditions like high wind loads, shock or fatigue may require a different safety factor.

2 Fasteners shall be driven to where the point of the fastener penetrates through the steel base material, except as noted.

Spacing, edge distances and base material thickness



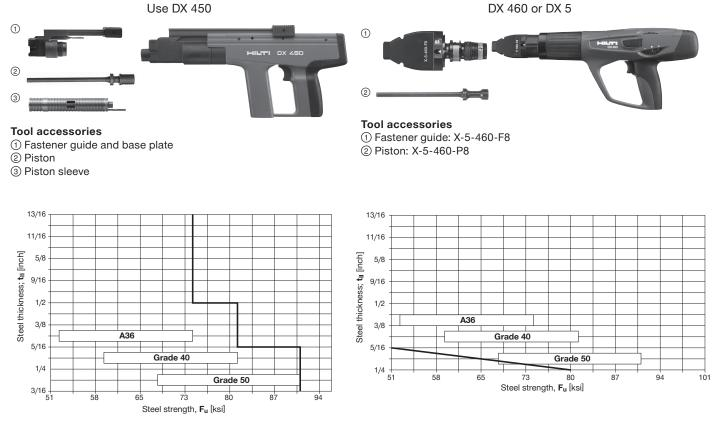
*Application limit for cold-formed shapes

**Maximum allowable bx ≤ 8 x t_{||}

³ Fasteners installed into 3/8" or thicker base may not achieve point penetration through the steel, but require 0.38" minimum penetration depth into the steel.



Application limit in steel



(Applications below and to the left of the solid line are within the recommended application range)

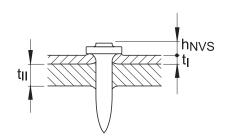
Typical cartridge selection and tool energy setting

DX 450

Base material thickness in.	3/16 - 1/4	1/4 – 5/16 > 5/16		
Cartridge, 6.8/11M	Yellow	Red		
Tool energy setting	1.0 – 3.0	2.0 - 3.0	2.5 - 3.0	
h _{nvs} in.	1/8 - 3/16	1/8 - 3/16	3/32 - 1/8	
t _ı in.	≤ 1/8			
t _{II} in.	≥ 3/16			

DX 460 or DX5

Cartridge, 6.8/11M	Red
h _{NVS} in.	1/8 – 3/16
t, in.	≤ 1/32
t _{II} in.	≥ 1/4, ≤5/16



3.2.7.4 Ordering information

Fastener description	Shank length in. (mm)	Shank Ø in. (mm)	Guidance washer Ø	Qty
X-R14 P8	0.531 (14)	0.145 (3.7)	8 mm Plastic	200